TABLE	III
-------	-----

HEATS AND ENTROPIES OF ACTIVATION FOR REACTIONS IN 80% Aqueous Ethanol

Substituent on	$E_{\mathbf{a}}.$	$\Delta S \neq .$
9-bromofluorene	kcal./mole	e.u.
4-COOCH₃	22.1 ± 0.7	-14.3 ± 2.0
$1-COOCH_3$	$22.9 \pm .6$	-14.3 ± 1.7
None ^a	24.9 ± 1.3	-3.5 ± 3.8

^a The constants reported in this case apply to the reaction of 9-bromofluorene.

Table III, the thermodynamic constants for the reactions of 1-carbomethoxy-9-bromofluorene are almost the same as those for the 4-carbomethoxy isomer. It is interesting to note that 9-bromo-

fluorene is somewhat more reactive (Table I) than its 1- and 4-carbomethoxy derivatives because the activation entropy, rather than the activation energy, for solvolysis of the unsubstituted compound is lower than that for its derivatives. Additional evidence that the transition states in these reactions may not be highly ionic in character is to be found in the fact that the activation energy for 9-bromofluorene is more than for the bromofluorenes which have electron-withdrawing -COOCH₃ substituents.

Acknowledgment.—The authors are indebted to the National Science Foundation for a grant in support of this research.

COMMUNICATIONS TO THE EDITOR

MECHANISM OF CONVERSIONS OF *n*-PROPYL CARBONIUM ION TO CYCLOPROPANE. 1,3-HYDROGEN SHIFT

Sir:

It was reported recently that a fundamental reaction of carbonium ions is their conversion to cyclopropanes.^{1,2} For example, nitrous acid deamination of n-propylamine and deoxideation of npropoxide ion yield identical C3H6 fractions consisting of cyclopropane and propylene in 9:1 ratio.¹ The disconcerting coincidence that ethyl The disconcerting coincidence that ethyl carbene, CH3CH2CH, produced by thermal decomposition of 1-diazopropane in aprotic media also yields a C₃H₆ fraction of the same composition,³ raised the possibility that *n*-propyl carbonium ion is deprotonated to ethyl carbene and that cyclopropane and propylene are products of carbene rather than carbonium ion cyclization.

To distinguish between these mechanisms the deoxideation of 1,1-dideuterio-1-propanol was studied. The carbene mechanism, with intermediate CH₃CH₂CD, should lead to monodeuteriocyclopropane, while direct cyclization of carbonium ion CH_3 - CH_2 - CD_2 + should yield dideuteriocyclopropane.

The 1,1-dideuterio-*n*-propyl alcohol was prepared by reduction of benzyl propionate with LiAlD₄. Its high isotopic purity was indicated by the failure to observe in the neat sample any proton magnetic resonance absorption characteristic of the $-CH_2-O-$ grouping. The deoxideation of this alcohol was carried out by refluxing with 50%aqueous potassium hydroxide and adding bromoform slowly. The gaseous products were trapped in a -140° trap and then analyzed and separated in pure condition by vapor phase chromatography. Since standards were not available for infrared spectroscopic identification of the deuterium labeled species, mass spectrometry was employed. It was assumed that the cracking probabilities for ordinary

and deuterated cyclopropanes were identical. By this means it was found that the cyclopropanes from the deoxideation of CH₃CH₂CD₂OH were C₃H₄D₂ $(94 \pm 2\%)$ and C₃H₅D (5-6%).

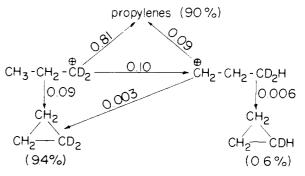
Thus, CH₃CH₂CD is not the intermediate in the major pathway to cyclopropane. The formation of cyclopropane is best explained as a 1,3 ring closure with loss of hydrogen ion.

$$CH_{3}CH_{2}CD_{2}-O^{-}+\ddot{C}Br_{2}\longrightarrow CH_{3}CH_{2}CD_{2}-O-\ddot{C}-Br^{-}+Br^{-}$$

 $CH_3-CH_2-CD_2-O-C-Br \longrightarrow CH_3-CH_2-CD_2^+ + CO + Br^ CH_2$

$$CH_3-CH_2-CD_2^+ \xrightarrow{-H^+}$$
 propylene and CH_2-CD_2

The monodeuteriocyclopropane could be attributed to a carbene intermediate, but more likely it results from a variation of the 1,3-interaction which does not involve proton loss, yielding +CH2CH2-CHD₂, or 1,3 hydride shift. If this latter interpretation is correct, the partitioning among products (numbers over the arrows) follows from the assumption that on conversion of +CH₂CH₂CD₂H to cyclopropane, loss of D is twice as probable as loss of H.



Reutov and Shatkina⁴ have reported that nitrous acid deamination of 1-propylamine-1-C¹⁴ leads to 92% 1-propanol-1-C¹⁴ and 8% 1-propanol-3-C¹⁴. This evidence, taken with the published evidence and unpublished confirmations that 2-propyl cation

(4) O. A. Reutov and T. N. Shatkina, Tetrahedron, 18, 237 (1962).

P. S. Skell and I. Starer, J. Am. Chem. Soc., 82, 2971 (1960).
 M. S. Silver, *ibid.*, 82, 2971 (1960); 83, 3482 (1961).
 L. Friedman and H. Shechter, *ibid.*, 81, 5512 (1959).

does not lead to 1-propanol,⁵ constitutes further conclusive evidence for 1,3-interactions in *n*-propyl carbonium ions. The extents of 1,3-rearrangement of 1-propyl cation are in good accord, 9% in deamination and 10% in deoxideation. Thus, under these irreversible conditions the preferred 1,2 interactions which lead to propylene occur only ten times faster than the 1,3-interactions.

In the Reutov and Shatkina experiment none of the carbon label appears on C-2. Thus, a protonated cyclopropane is excluded in this system,⁶ and the transition state is best formulated as shown by the formula



(5) 1-Propanol is not obtained on nitrous acid deamination of 2propylamine, Mayer and Forster, *Chem. Ber.*, 9, 535 (1876); Whitmore and Thorpe, *J. A.m. Chem. Soc.*, 63, 1118 (1941); unpublished observations from (a) G. J. Karabatsos and (b) our laboratory. Further evidence is adduced from the failure to observe cyclopropane in deoxideations of 2-propanol.

(6) P. S. Skell, I. Starer and A. P. Krapcho, J. Am. Chem. Soc., 82, 5257 (1960).

(7) Acknowledgment is made to the donors of The Petroleum Research Fund, administered by the American Chemical Society, for partial support of this research and to the Office of Ordnance Research. Contract No. DA-36-061-ODR-607.

The Department of Chemistry⁷ The Pennsylvania State University University Park, Pennsylvania Received July 16, 1962

I. STARER

P. S. Skell

1,3-HYDROGEN SHIFT IN 2-METHYL-1-BUTYL CATION

Sir:

The formation of cyclopropanes in (a) nitrous acid deaminations of *n*-propylamine¹ and 3methyl-2-butylamine² and (b) deoxideations of *n*propyl and other alcohols¹ are examples of 1,3interactions in the respective carbonium ions. However, much of the evidence is ambiguous for 1,3-interactions which lead to isomeric carbonium ions, since these rearrangements also can be rationalized by a combination of successive 1,2rearrangements. Recent publications provide conclusive evidence for 1,3-hydride shift in the *n*propyl carbonium ion system.^{3,4,5}

We wish to report a 1,3-hydride shift in the deoxideation of 2-methyl-1-butanol. Deoxidation of this alcohol with potassium hydroxide and bromo-form leads to the products:

-	% of total C₅H10
2-Methyl-1-butene (I)	48.2
2-Methyl-2-butene (II)	11.3
trans-2-Pentene (III)	13.5
cis-2-Pentene (IV)	7.9
1-Pentene (V)	12.3
Ethylcyclopropane (VI)	2.1
trans-1,2-Dimethylcyclopropane (VII)	2.0
3-Methyl-1-butene (VIII)	1.2

(1) P. S. Skell and I. Starer, J. Am. Chem. Soc., 82, 2971 (1960).

(2) M. S. Silver. ibid., 82, 2971 (1960): 83, 3482 (1961).

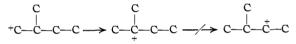
(3) O. A. Reutov and T. N. Shatkina, *Tetrahedron*, 18, 237 (1962).
(4) G. J. Karabatsos and C. E. Orzech, Jr., J. Am. Chem. Soc., 84, 2838 (1962).

(5) P. S. Skell and I. Starer, ibid., 84, 3962 (1962).

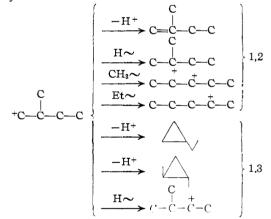
Products I–V are rationalized by assuming 1,2shifts of H, CH₃ or C₂H₅, yielding *t*-amyl-, 3- and 2-*n*-pentyl cations, respectively. Cyclopropanes VI and VII indicate 1,3-interactions. The formation of 3-methyl-1-butene requires a 1,3-hydride shift (see below).

By gas chromatography the 2-methyl-1-butanol was shown to be free of all isomeric pentanols except 3-methyl-1-butanol, which had the same retention time. Base elimination of toluenesulfonic acid from the tosylate ester of the 2-methyl-1butanol yielded an olefinic product uncontaminated by 3-methyl-1-butene, whereas the tosylate of 3methyl-1-butanol yielded 3-methyl-1-butene exclusively. Thus, none of the deoxideation products can be attributed to isomeric alcohols in the 2methyl-1-butanol.

The formation of 3-methyl-1-butene from 2methyl-1-butyl cation can be explained by a 1,3rearrangement or two 1,2-rearrangements. The latter explanation postulates the rearrangement of *t*-amyl cation to 3-methyl-2-butyl cation. This rearrangement has been demonstrated *not* to occur under deoxideation conditions. Deoxideations of *t*amyl and neopentyl alcohols lead to the *t*-amyl cation, both alcohols yielding the olefins 2-methyl-2-



butene and 2-methyl-1-butene in the same ratio, uncontaminated by 3-methyl-1-butene. Thus, the primary reaction paths available to 2-methyl-1butyl cations are



Thus, under the irreversible conditions of deoxideation a minimum of $8.0\%^6$ of 2-methyl-1-butyl cation undergoes 1,3-reactions. Undoubtedly 1,3cyclizations and rearrangements are more common in carbonium ion systems than has heretofore been supposed. We are engaged in efforts to explore the importance of this type of reaction in other carbonium ion systems.

The occurrence of 1,3-interactions in competition with the more exothermic 1,2-rearrangements and proton eliminations implies the presence of free carbonium ions produced in deoxideations and nitrous acid deaminations. In solvolyses, 1,3 interactions are not observed.

(6) The 3-methyl-2-butyl cation is converted to 3-methyl-1-butene to the extent of 38.8% of the CsH₁₀ (R. J. Maxwell, unpublished work on deoxideation of 3-methyl-2-butanol).